

MOTIVE J305E-AC

MODEL	J305E-AC with Bayonet Cap
VOLTAGE	6
MATERIAL	Polypropylene
DIMENSIONS	Inches (mm)
BATTERY	Deep-Cycle Flooded/Wet Lead-Acid Battery
COLOR	Maroon
WATERING	HydroLink™ Watering System



6 VOLT

PHYSICAL SPECIFICATIONS

BCI	MODEL NAME	VOLTAGE	CELL(S)	TERMINAL TYPE ^G	DIMENSIONS ° INCHES (mm)			WEIGHT ⁺ LBS. (kg)
000 1005		C	0	7	LENGTH	WIDTH	HEIGHT F	00 (00)
902	02 J305E-AC 6 3	3	1	12.35 (314)	6.85 (174)	14.41 (366)	83 (38)	

ELECTRICAL SPECIFICATIONS

CRANKING PE	RANKING PERFORMANCE CAPACITY ^A MINUTES		CAPACITY ^B AMP-HOURS (Ah)			ENERGY (kWh)	INTERNAL RESISTANCE (m Ω)	SHORT CIRCUIT CURRENT (amps)		
C.C.A. ^D @ 0°F (-18°C)	C.A. ^e @ 32°F (0°C)	@ 25 Amps	@ 75 Amps	5-Hr	10-Hr	20-Hr	100-Hr	100-Hr		
—	—	645	160	250	280	305	339	2.03		—

CHARGING INSTRUCTIONS

CHARGER VOLTAGE SETTINGS (AT 77°F/25°C)					
SYSTEM VOLTAGE	6V	12V	24V	36V	48V
Bulk Charge	7.41	14.82	29.64	44.46	59.28
Float Charge	6.75	13.50	27.00	40.50	54.00
Equalize Charge	8.10	16.20	32.40	48.60	64.80

Do not install or charge batteries in a sealed or non-ventilated compartment. Constant under or overcharging will damage the battery and shorten its life as with any battery.

CHARGING TEMPERATURE COMPENSATION

ADD	SUBTRACT
0.005 volt per cell for every 1°C below 25°C 0.0028 volt per cell for every 1°F below 77°F	0.005 volt per cell for every 1°C above 25°C 0.0028 volt per cell for every 1°F above 77°F
OPERATIONAL DATA	

OPERATING TEMPERATURE	SELF DISUNARUE
-4°F to 113°F (-20°C to +45°C). At temperatures below 32°F (0°C) maintain a state of charge greater than 60%.	5 – 15% per month depending on storage temperature conditions.

RECYCLE RESPONSIBLY



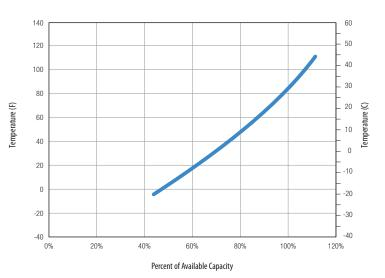
STATE OF CHARGE MEASURE OF OPEN-CIRCUIT VOLTAGE

PERCENTAGE CHARGE	SPECIFIC GRAVITY	CELL	6 VOLT
100	1.277	2.122	6.37
90	1.258	2.103	6.31
80	1.238	2.083	6.25
70	1.217	2.062	6.19
60	1.195	2.040	6.12
50	1.172	2.017	6.05
40	1.148	1.993	5.98
30	1.124	1.969	5.91
20	1.098	1.943	5.83
10	1.073	1.918	5.75

TROJAN J305E-AC PERFORMANCE

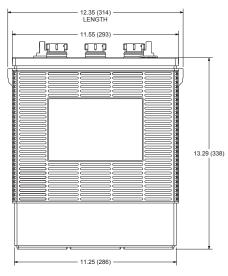
1000 **Estimation Purposes Only** Discharge Current (amps) 100 10 1 10 100 1000 10000 100000 Time (mins)

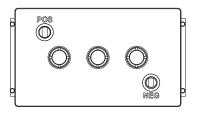
PERCENT CAPACITY VS. TEMPERATURE

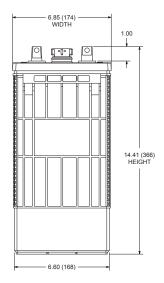


C.A. (Cranking Amps) - the discharge load in amperes which a new, fully charged battery can maintain for 30 seconds at 32°F (0°C) at a voltage above 1.2 V/cell. This is sometimes referred to as marine cranking amps @ 32°F or M.C.A. @ 32°F.
Height taken from bottom of the battery to the highest point on the battery. Heights may vary depending on type of terminal.
Terminal images are representative only.

BATTERY DIMENSIONS (shown with UT)







TERMINAL CONFIGURATIONS⁶

7	UT	UNIVERSAL TERMINAL					
	3	Terminal Height Inches (mm) 1.10 (28) Torque Values in-Ib (Nm) 95 – 105 (11 – 12) Bolt 5/16"					

The number of minutes a battery can deliver when discharged at a constant rate at 80°F (27°C) and maintain a voltage above A.

- To function of minutes in a voltage above and enter when discharged at a constant rate at our 1/27 of and maintain a voltage above 1.75 W/cell. Capacities are based on peak performance. The amount of amp-hours (Ah) a battery can deliver when discharged at a constant rate at 80°F (27°C) and maintain a voltage above 1.75 W/cell. Capacities are based on peak performance. B.
- Dimensions may vary depending on type of handle or terminal. Batteries should be mounted with 0.5 inches (12.7 mm) spacing minimum.
- C. D. C.C.A. (Cold Cranking Amps) - the discharge load in amperes which a new, fully charged battery can maintain for 30 seconds at 0°F (-18°C) at a voltage above 1.2 V/cell.



Designed in compliance with applicable BCI, DIN, BS and IEC standards. Tested in compliance to BCI and IEC standards.

TROJAN

800.423.6569 / +1.562.236.3000 / trojanbattery.com

H. Weight may vary.